ENERGY SECTOR





SERIES OF THREE-PHASE ENERGY METERS IE38Mx

- COMPACT THREE-PHASE DIRECT CONNECTED DIN-RAIL MOUNTING METER.
- CLASS B FOR ACTIVE ENERGY AND CLASS 2 FOR REACTIVE ENERGY, MID APPROVED.
- MAXIMUM CURRENT 80 A (I_{max}).
- VARIANTS: 2 x S0, S0 + RS485 (Modbus), S0 + M-BUS.
- TARIFF INPUT.
- SIDE IR COMMUNICATION FOR ADDONS.
- NFC FOR EASY SETTING AND READING.
- 70°C AMBIENT OPERATIONAL TEMPERATURE.





FEATURES

- Three phase direct connected DIN-rail mounting meter.
- Class 1 for active energy according to EN 62053-21 and MID approval for class B according to EN 50470-3.
- Class 2 for reactive energy according to IEC 62053-23.
- Bidirectional energy measurement (import/export).
- \circ Maximum current 80 A (I_{max}).
- Display segment Matrix LCD.
- Multifunctional front red LED.
- IR serial communication.
- Measurements of:
 - power (active/reactive/apparent),
 - energy (active/reactive/apparent, each phase and total),
 - voltage for each phase,
 - current for each phase,
 - phase to phase voltage
 - phase to phase angle,
 - frequency,
 - power factor (for each phase and total),
 - power angle (for each phase and total),
 - active tariff,
 - THD of voltage,
 - THD of current.
- 2nd multifunction pulse output (valid only for IE38MS).
- Modbus RS485 Serial communication (valid only for IE38MD).
- M-bus Serial communication (valid only for IE38MM).
- o Tariff input (230 V AC).
- Tariff management (up to 6 tariffs manageable via communication).
- o -25°C 70°C ambient operation temperature.
- Limit control (Alarm) function can give info about exceeded conditions and trigger BICOM switch through IR communication.
- Sealable terminal cover.
- DIN-rail mounting according to EN 60715.
- 3 DIN modules width.

DESCRIPTION

The meters IE38Mx are intended for energy measurements in three-phase electrical power network and can be used in residential, industrial

and utility applications. Meter measures energy directly in 3-wire and 4-wire networks according to the principle of fast sampling of voltage and current signals. A built-in microprocessor calculates energy and other electrical quantities from the measured signals. It also controls LCD, LED, IR communication and optional extensions.

A capacitive touch button on the front of the energy meter enables access to switch between measurements and settings in the menu.

Connecting terminals can be sealed up against nonauthorised access with protection covers. The meters are built to be fastened according to EN 60715 standard.

Meter has built-in optical (IR) communication port on the side. It can be used for controlling Bistable switch — BICOM or in combination with SG smart gateway (more info about BICOM and SG can be found on https://www.iskra.eu/).

The meter can be equipped with:

- **SO**_{1,2} **output** intended for connection to the devices that are checking and monitoring consumed energy. The SO₂ output can be programmed as alarm output.
- RS485 serial communication with the MODBUS protocol — data is available in different formats prepared for easier integration into third party control and monitoring systems.
- M-Bus serial communication which enables data transmission and thus connection of the measuring places into the network for the control and management with energy.
- NFC communication implemented for parametrization as well as for reading data (e.g. counters, measurements, etc.) from the smart meter. Special application available from our internet site has to be used to perform such operations.
- **Tariff input** provides measurement of two tariffs for selected energy registers.



Alarms are useful tool for fast detection of exceeded parameters, monitoring proper magnitude level and notification in combination with alarm outputs.

INSTALLATION

WARNING: Installation must be carried out and inspected by a specialist or under his supervision. When working on the meter, switch off the mains voltage! It is recommended to use 3x80 A fuse for the line protection.

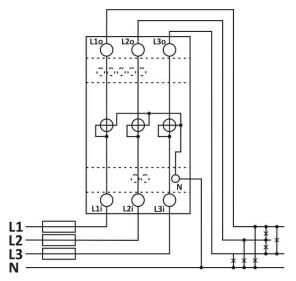


Figure 1: Three-phase 4-wire connection diagram (3W4)

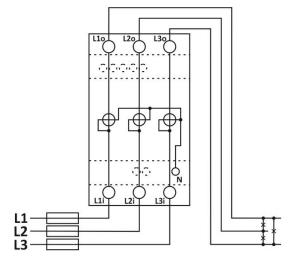


Figure 2: Three-phase 3-wire 3 system connection diagram (3W3)

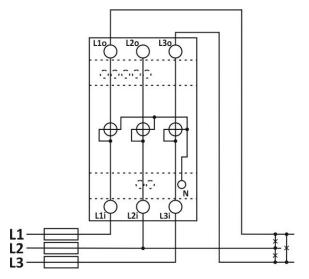


Figure 3: Three-phase 3-wire 2 system connection diagram (2W3)

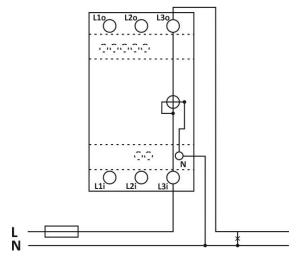


Figure 4: Single-phase connection diagram 1W

| Mark | Meaning |
|--------------------|---------------|
| L _{1,2,3} | Line input |
| N | Neutral input |



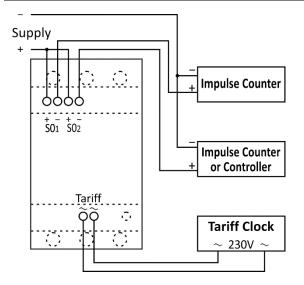


Figure 5: Connection diagram of SO output, impulse counter, impulse counter or controller and tariff clock

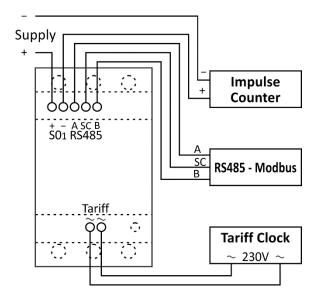


Figure 6: Connection diagram of SO output, impulse counter, RS485 - Modbus and tariff clock

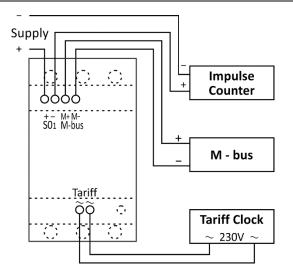


Figure 7: Connection diagram of S0 output, impulse counter, M - bus and tariff clock

DIMENSIONAL DRAWINGS

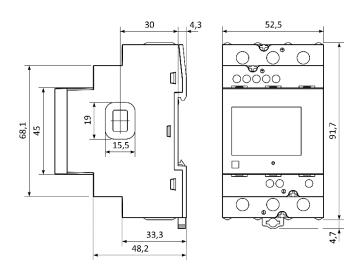


Figure 8: Dimensional drawing



TECHNICAL DATA

Rail mounting according DIN EN60715.

Mechanical characteristics of input:

Main inputs

Contacts capacity:

Flexible (Rigid) 1.5 mm² ...25 (16) mm² *Ferrule contact length should be 12 mm. Wire stripped to 14 mm.

Connection screws: M5
Max torque: 3.5 Nm (PH2)
Length or removed isolation: 10 mm

Auxiliary contacts

Contact capacity: 0.05 mm²...1.5 mm²
 Screws: M3

Max torque: 0.6 NmLength or removed isolation: 8 mm

Measuring input:

Type: three-phase (3W4, 3W3, 2W3)

single-phase (1W)

 $\begin{array}{lll} \text{Reference (nominal) current } (I_{ref}) : & 5 \text{ A} \\ \text{Maximum current } (I_{max}) : & 80 \text{ A} \\ \text{Minimum current } (I_{min}) : & 0.25 \text{ A} \\ \text{Transitional current } (I_{tr}) : & 0.5 \text{ A} \\ \text{Starting current:} & 20 \text{ mA} \\ \text{Power consumption at } I_{ref} : & < 0.1 \text{ VA} \\ \end{array}$

Nominal voltage (U_n) :

3x230 V/400 V (-20 %...+15 %)

Power consumption per phase at U_n : < 8 VA Nominal frequency (f_n): 50 Hz and 60 Hz Minimum measuring time: 10 s

Accuracy:

Active energy:

• class 1 EN 62053-21

class B EN 50470-3

• ±1.5 % from I_{min} to I_{tr}

• ±1 % from I_{tr} to I_{max}

Reactive, Apparent energy:

class 2 IEC 62053-23

• ±2.5 % from I_{min}to I_{tr}

• ±2 % from I_{tr} to I_{max}

Voltage:

• ±1 % of measured value

Current:

• ± 1 % of I_{ref} from I_{st} to I_{ref}

• ± 1 % of measured value from I_{ref} to I_{max}

Active Power:

• ± 1 % of nominal power ($U_n * I_{ref}$) from I_{st} to I_{ref}

• ±1 % of measured value from I_{ref} to I_{max}

Reactive, Apparent power:

±2 % of nominal power from I_{st} to I_{ref}

• ±2 % of measured value from I_{ref} to I_{max}

Frequency:

• ±0.5 % of measured value

LCD:

Display type: Matrix (128 x 64)
Illumination: white (normal operation)
red (alarm indication)

LED:

Colour: red
Pulse rate: 1000 imp/kWh
LED on: no load indication

Pulse output SO₁:

Pulse rate: 500 imp/kWhPulse duration: $32 \text{ ms} \pm 2 \text{ ms}$ Rated voltage DC (max): 27 VSwitched current (max): 27 mAStandard: EN 62053-31 (A&B)

Pulse output SO₂ (option):

Type: Programmable Rated voltage DC (max): 27 V Switched current (max): 27 mA

Tariff input:

Rated voltage: 230 V (-20 %...+15 %) Input resistance: 360 k Ω

M-BUS Serial communication (option):

Type: M-bus

Speed:

300 bit/s to 9600 bit/s (default 2400 bit/s)

Protocol: M-bus Address: 0 – (default)

RS485 Serial communication (option):

Type: RS485

Speed:

1200 bit/s to 115200 bit/s (default 115200 bit/s)

Frame: 8, N, 2
Protocol: MODBUS RTU
Address: 33 – (default)

Optical IR communication (option):

Type: IR
Connection: via USB adapter
Speed: 19200 bit/s
Frame: 8, N, 2
Protocol: MODBUS RTU
Address: 33
Remark: all settings are fixed



NFC:

Protocol: ISO/IEC 14443 Part 2 and 3 compliant Frequency range: 13.56 Mhz
Baudrate: 106 kbps
Operating distance: up to 15 mm from LCD
(distance depends on used reader)

Ambient conditions and Safety:

According standards for indoor active energy meters.

Temperature and climatic condition according to EN 62052-11:

- Dust/water protection IP50 (For IP51 it should be installed in appropriate cabinet.)
- Operating temp. range:

-25°C... +70°C (non-condensing humidity)

- Storage temp. range -40 °C... +85°C
- Enclosure material:

self-extinguish complying UL94 V

• Indoor meter: yes
• Degree of pollution: 2
• Protection class: II
• Installation category 300 V_{rms} cat.III
• Standard: IEC 62052-31

Mechanical environment:

Electromagnetic environment:

Humidity:

Max weight (with packaging):

Installation:

M1

E2

non condensing

225 g (258.5 g)

DIN Rail 35 mm

Dimensions (W x H x D):

52.5 mm x 91.7 mm x 68.2 mm

Package dimensions (W x H x D):

74 mm x 106 mm x 80 mm

Colour: RAL 7035



EU DIRECTIVES CONFORMITY

EU Directive on Measuring Instruments 2014/32/EU.

EU Directive on EMC 2014/30/EU.

EU Directive on Low Voltage 2014/35/EU.

EC Directive WEEE 2002/96/EC.

DISPOSAL



It is forbidden to deposit electrical and electronic equipment as municipal waste. The manufacturer or provider shall take waste equipment free of charge.

ORDERING CODE

| 022433926000 | IE38MS | MID (IR, NFC) 2xS0, DUAL TARIFF, 80 A, 3-PM |
|--------------|--------|---|
| 022433926100 | IE38MM | MID (IR, NFC, M-bus) S0, DUAL TARIFF, 80 A, 3-PM |
| 022433926200 | IE38MD | MID (IR, NFC, Modbus) SO, DUAL TARIFF, 80 A, 3-PM |

DICTIONARY:

RMS Root Mean Square
TRMS True Root Mean Square
AC Alternating quantity
PF Power factor

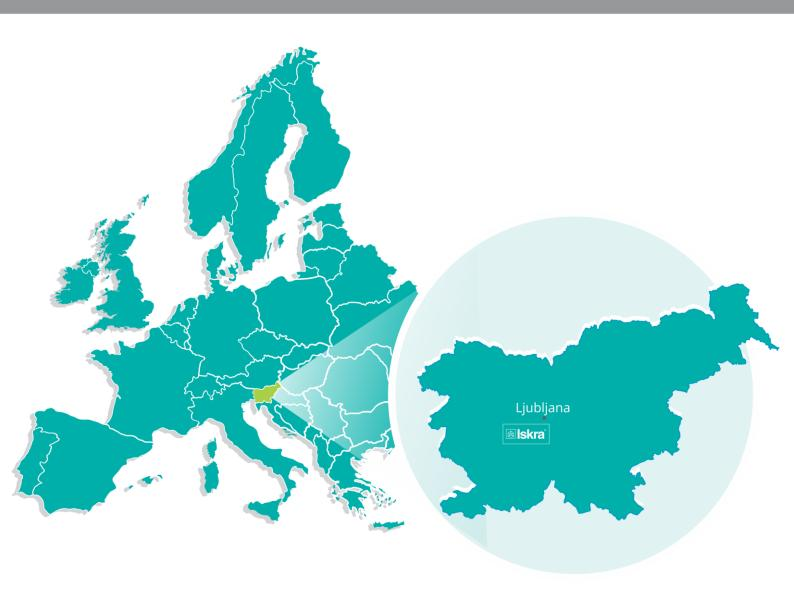
THD Total harmonic distortion

MODBUS
Industrial protocol for data transmission
MiQen
ISKRA setting and acquisition Software
IR
Infrared (optical) communication
NFC
Near Field Communication

RTC Real-time clock

MID Measuring Instruments Directive

NC Not connected SC Shield SW Software



Iskra, d.o.o. **BU** Ljubljana

Stegne 21 SI-1000 , Ljubljana Phone: + 386 1 513 10 00

Iskra IP, d.o.o.

Vajdova ulica 71 SI-8333, Semič Phone: +386 7 384 94 54

Iskra Sistemi - M dooel

Ul, Dame Gruev br. 16/5 kat 1000 , Skopje Phone: +389 75 444 498

Iskra, d.o.o. **BU Capacitors**

Vajdova ulica 71 SI-8333, Semič Phone: +386 7 38 49 200

Iskra STIK, d.o.o.

Ljubljanska cesta 24a SI-4000 , Kranj Phone: +386 4 237 22 33

Iskra Commerce, d.o.o.

Hadži Nikole Živkoviča br. 2 11000, Beograd Phone: +381 11 328 10 41

Iskra, d.o.o. **BU MIS**

Ljubljanska c. 24a SI-4000, Kranj Phone: +386 4 237 21 12

Iskra Lotrič, d.o.o.

Ljubljanska c. 24a SI-4000, Kranj Phone: +386 4 237 21 12

Iskra Hong Kong Ltd.

33 Canton Road, T.S.T. 1705, China HK City Phone: +852 273 00 917

Iskra, d.o.o. **BU Batteries & Potentiometers**

Šentvid pri Stični 108 SI-1296, Šentvid pri Stični Phone: +386 1 780 08 00

Iskra ODM, d.o.o.

Ljubljanska c. 24a SI-4000 , Kranj Phone: +386 4 237 21 12

Iskra, d.o.o. **BU Electroplating**

Glinek 5 SI-1291 , Škofljica Phone: +386 1 366 80 50

Iskra Tela L, d.o.o.

Omladinska 66 78250 , Laktaši Phone: +387 51 535 890

